GTAVC/PCMANIIAL/F







clockwise from top left: Cuban crimelord (alleged) DIAZ and companions known only as "the twins"; real estate mogul AVERY takes in the V.C. nightlife; GONZALEZ, Colonel Cortez' right hand man; MITCH BAKER in serious dress code violation; porno king

off his new portable with Vice City's rich and appearance.








TO SUBSCRIBE TO THE GRAND THEFT AUTO MAILING LIST, SEND AN EMAIL TO: gta-subscribe-request@listserv.rockstargames.com TO SUBSCRIBE TO THE ROCKSTAR GAMES MAILING LIST, SEND AN EMAIL TO: subscribe@rockstargames.com FOR TECH SUPPORT, SEND AN EMAIL TO: take2@startekeurope.com or tech.support@take2europe.com WWW.ROCKSTARGAMES.COM/VICECITY

© 2003 Rockstar Games. Grand Theft Auto: Vice City and the Grand Theft Auto: Vice City logo are trademarks of Take 2 Interactive Software. Rockstar Games, Rockstar North and the \$\frac{R}{2}\$, logo are trademarks of Take 2 Interactive Software. All other marks and trademarks are properties of their respective owners. All Rights Reserved. "Epic" and @_____ Reg. U.S. Pat. & Tm. CIM. Marca Registradu/C 2003 Sorpy Music Enterlainment



SYSTEM REQUIREMENTS

Grand Theft Auto: Vice City uses Microsoft DirectX 9.0.

Supported Operating Systems are:

- Windows 98
- Windows 98 Second Edition
- Windows Millennium
- Windows XP (Home and Professional, Service Pack 1 Required)
- Windows 2000 Professional (Workstation, Service Pack 3 Required)

The following operating systems are NOT supported:

- Windows 95 (any version)
- Windows NT (any version)

Minimum Hardware Requirements

- 800 MHz Intel Pentium III or 800 MHz AMD Athlon or 1.2GHz Intel Celeron or 1.2 GHz AMD Duron processor
- 128 MB of RAM
- 8 speed CD / DVD drive
- 915 MB of free hard disk space
 (+ 635 MB if video card does NOT support DirectX Texture Compression)
- 32 MB video card with DirectX 9.0 compatible drivers ("GeForce" or better)
- Sound Card with DirectX 9.0 compatible drivers
- Keyboard
- Mouse

Recommended Hardware Requirements

- Intel Pentium IV or AMD Athlon XP processor
- 256(+) MB of RAM
- 16 speed CD / DVD drive
- 1.55 GB of free hard disk space
 (+ 635 MB if video card does NOT support DirectX Texture Compression)
- 64(+) MB video card with DirectX 9.0 compatible drivers
 ("GeForce 3" / "Radeon 8500" or better with DirectX Texture Compression support)
- DirectX 9.0 compatible sound card with surround sound
- Gamepad (USB or Jovstick Port)
- Keyboard
- Mouse



VICE CITY TOURIST BOARD CERTIFIED



INSTALL 2 STANDARD CONTROLS 3 FACTS ABOUT VICE CITY 4 **GETTING AROUND 6** FACTS FOR THE VISITOR 8 **AREAS OF INTEREST 10** PLACES TO STAY 11 **ENTERTAINMENT AND NIGHTLIFE 12** SHOPPING 14 LOCAL BUSINESSES 15 **LOCAL NEWS 15 ADVERTISERS' INDEX 17 SOUNDS OF THE CITY 18 VICE CITY PERSONALS 22 CUSTOMER SUPPORT 24** WARRANTY 25 NOTES 26

INSTALL

Quit all other applications and insert the Grand Theft Auto: Vice City Install disc into your CD-Rom drive.

Grand Theft Auto: Vice City will automatically display its installation screen within a few seconds. If Autoplay is disabled, you will need to start the installation manually. This is done by double-clicking the 'My Computer' icon, then double-clicking the CD-Rom icon in the window that opens. Double-click on the 'Setup.exe' file to begin the installation.

Follow the on-screen instructions to install the game.

TECH SUPPORT

Having a problem getting your game to run? Problems with DirectX? Sound kind of non-existent? Please check out the file 'README.TXT' on the Grand Theft Auto: Vice City Install CD for information and answers to frequently asked questions. Do you want to ask a specific technical question? E-mail us directly at take2@startekeurope.com or tech.support@take2europe.com.

If you would prefer to talk to someone in person, you can reach our tech support staff at **(0870) 1242222** (Calls charged at national rate). They are open 7 days a week 8am to 10pm (GMT) excluding bank holidays.



STANDARD CONTROLS

ACTION:	ON FOOT:
Fire	Number Pad 0; Left Control; Left Mouse Button
Next Weapon	Number Pad Enter; Mouse Wheel Down
Previous Weapon	Number Pad (.) Period; Mouse Wheel Up
Forward	Arrow Up; W
Backwards	Arrow Down; S
Left	Arrow Left; A
Right	Arrow Right; D
Zoom In	PageUp; Z; Mouse Wheel Up
Zoom Out	PageDown; X; Mouse Wheel Down
Enter / Exit	Return/Enter; F
Change Camera	Home; V
Jump	Right Control; Space
Sprint	Right Shift
Target	Delete; Right Mouse Button
Crouch	С
Action	Tab
Look Behind	Number Pad 1; Caps Lock; Middle Mouse Button
ACTION:	IN CAR:
ACTION: Fire	IN CAR: Number Pad 0; Left Control; Left Mouse Button
Fire	Number Pad 0; Left Control; Left Mouse Button
Fire Forward	Number Pad 0; Left Control; Left Mouse Button Arrow Up; W
Fire Forward Backwards	Number Pad 0; Left Control; Left Mouse Button Arrow Up; W Arrow Down; \$
Fire Forward Backwards Left	Number Pad 0; Left Control; Left Mouse Button Arrow Up; W Arrow Down; S Arrow Left; A
Fire Forward Backwards Left Right	Number Pad 0; Left Control; Left Mouse Button Arrow Up; W Arrow Down; \$ Arrow Left; A Arrow Right; D
Fire Forward Backwards Left Right Enter / Exit	Number Pad 0; Left Control; Left Mouse Button Arrow Up; W Arrow Down; S Arrow Left; A Arrow Right; D Return/Enter; F
Fire Forward Backwards Left Right Enter / Exit Radio	Number Pad 0; Left Control; Left Mouse Button Arrow Up; W Arrow Down; S Arrow Left; A Arrow Right; D Return/Enter; F Insert; R; Mouse Wheel Up
Fire Forward Backwards Left Right Enter / Exit Radio Horn	Number Pad 0; Left Control; Left Mouse Button Arrow Up; W Arrow Down; S Arrow Left; A Arrow Right; D Return/Enter; F Insert; R; Mouse Wheel Up Left Shift; Right Shift
Fire Forward Backwards Left Right Enter / Exit Radio Horn Sub-mission	Number Pad 0; Left Control; Left Mouse Button Arrow Up; W Arrow Down; S Arrow Left; A Arrow Right; D Return/Enter; F Insert; R; Mouse Wheel Up Left Shift; Right Shift Number Pad (+) Plus; Caps Lock
Fire Forward Backwards Left Right Enter / Exit Radio Horn Sub-mission Change Camera Handbrake Turret Left + Look Left	Number Pad 0; Left Control; Left Mouse Button Arrow Up; W Arrow Down; S Arrow Left; A Arrow Right; D Return/Enter; F Insert; R; Mouse Wheel Up Left Shift; Right Shift Number Pad (+) Plus; Caps Lock Home; V
Fire Forward Backwards Left Right Enter / Exit Radio Horn Sub-mission Change Camera Handbrake	Number Pad 0; Left Control; Left Mouse Button Arrow Up; W Arrow Down; S Arrow Left; A Arrow Right; D Return/Enter; F Insert; R; Mouse Wheel Up Left Shift; Right Shift Number Pad (+) Plus; Caps Lock Home; V Right Control; Space; Right Mouse Button
Fire Forward Backwards Left Right Enter / Exit Radio Horn Sub-mission Change Camera Handbrake Turret Left + Look Left	Number Pad 0; Left Control; Left Mouse Button Arrow Up; W Arrow Down; S Arrow Left; A Arrow Right; D Return/Enter; F Insert; R; Mouse Wheel Up Left Shift; Right Shift Number Pad (+) Plus; Caps Lock Home; V Right Control; Space; Right Mouse Button Number Pad 4
Fire Forward Backwards Left Right Enter / Exit Radio Horn Sub-mission Change Camera Handbrake Turret Left + Look Left Turret Right + Look Right	Number Pad 0; Left Control; Left Mouse Button Arrow Up; W Arrow Down; S Arrow Left; A Arrow Right; D Return/Enter; F Insert; R; Mouse Wheel Up Left Shift; Right Shift Number Pad (+) Plus; Caps Lock Home; V Right Control; Space; Right Mouse Button Number Pad 4 Number Pad 5
Fire Forward Backwards Left Right Enter / Exit Radio Horn Sub-mission Change Camera Handbrake Turret Left + Look Left Turret Right + Look Right Turret Up / Lean Up	Number Pad 0; Left Control; Left Mouse Button Arrow Up; W Arrow Down; S Arrow Left; A Arrow Right; D Return/Enter; F Insert; R; Mouse Wheel Up Left Shift; Right Shift Number Pad (+) Plus; Caps Lock Home; V Right Control; Space; Right Mouse Button Number Pad 4 Number Pad 5 Number Pad 9
Fire Forward Backwards Left Right Enter / Exit Radio Horn Sub-mission Change Camera Handbrake Turret Left + Look Left Turret Right + Look Right Turret Up / Lean Up Turret Down / Lean Down	Number Pad 0; Left Control; Left Mouse Button Arrow Up; W Arrow Down; S Arrow Left; A Arrow Right; D Return/Enter; F Insert; R; Mouse Wheel Up Left Shift; Right Shift Number Pad (+) Plus; Caps Lock Home; V Right Control; Space; Right Mouse Button Number Pad 4 Number Pad 5 Number Pad 9 Number Pad 6

Backspace to clear; Left Mouse Button to change.

Replay - press F1 to begin a 30 second replay; use mouse to move the camera angle around.

F2 - Saves replay only; F3 - Plays back last saved replay.

FACTS ABOUT VICE CITY

History

Does anyone really care about the history of Vice City? Probably not. Today it's a city run by dealers and weasels. Expensive suits, flash cars and beautiful women are the accessories of millionaires who spend their afternoons in the shade, determining the fate of Vice City's less fortunate and waging war on rival drug barons.

Climate



Vice City's warm weather may be the only reason anyone would have dreamed of inhabiting the place at all. The weather is generally hot and sunny all year round with occasional showers and thunderstorms.

Government and Politics



File photo of Congressman and Mrs. Shrub in happier times.

Congressman Alex Shrub is the Republican representative for Vice City and a figure to watch in the right wing world of Vice City politics. Hailed by many as the golden boy, Shrub promises solutions to difficult problems, and charms everyone. But the gossip mill has him labelled as a drunken lech, who doesn't care about anything apart from how to seduce the nearest intern, or where the next scotch is coming from. Who knows who to believe.

There is a strong military presence in Vice City with Fort Baxter Air Base located close to the airport.

Economy

Vice City's economy relies heavily on tourism and the black market. There is a lot of money floating around Vice City (some of it real, some not), much of it changes hands in large quantities and moves pretty quickly, flowing rapidly through the hands of those who know how to spend it.



Religion

In Vice City money is God. Even local TV and radio superstar evangelist Pastor Richards will offer you guaranteed entry to heaven for the right price. Make a donation and you will be saved.





Population and People



The population of Vice City is approximately 1.8 million inhabitants. Many of its inhabitants are foreign born, the rest are inbred - a large proportion are Cubans, Haitians, rednecks and retirees.

GETTING AROUND



Car rental? Don't bother.

It has been said that Vice City is a city of sun, fun, fast cars and beautiful women. It's definitely the place to be if you love flash sports cars, especially if you're not paying...

See one you'll look cool in? Even better if the colour matches your outfit, press F key and put your foot down (W key).



Need to feel the wind in vour hair?

You may want to learn a few tricks to impress whoever may be watching.



Vice City prides itself on its clean beautifu sparkling blue waterways – enjoy them!

Boats are a great way to get ground.







The seaplane

Seaplane is a great way to see the city and make any urgent deliveries you need done quickly Tours leave from the docks regularly, not that most people seem to bother with a schedule.



Helicopter

Make an entrance. Arrive in style. In case you've never flown one before and need a crash course, it's worth remembering the basics

W key : Ascend S key : Descend 4 & 5 keys : Rotation



Escobar International Airport is situated on the southwest side of town next to Fort Baxter Air Base and is easily reachable by road, although you will have to pass through Little Havana to get there.



Want to go for a stroll along the beach? Or don't want to crush your suit getting into a low sports car? Press and hold Shift key to run faster – but watch the sweat on that suit. Fitness is a fad, and though you may not be into a full-on workout appearance, a bit of training not only keeps you slip but also builds your staming.

FACTS FOR THE VISITOR

When To Go

You'll want to time this according to when 'business' is booming, although there isn't really any such thing as a 'quiet period' in Vice City.



What To Bring

You will see many people in bathing suits, the smaller the better, but these are really only for the beautiful people of Vice City. Generally you can't go wrong with a smooth suit (light colours are good – blues, pinks, neutrals).

Maps

You will find a useful map included with this guide.



Legal Matters

Always befriend a lawyer. In Vice City this is truer than ever, in fact this should be the firs thing you do.



The Police

The police in Vice City are tough and aren't afraid of calling for backup, before you know it a minor infringement can escalate into a full-blown showdown.

Documents

Don't ever travel with real ID



Cristoms Et Immigration

Due to Vice City's infamous popularity with smugglers, customs officers are known to be thorough in their searches! ... the best advice is don't get caught.

Insurance

All businesses need protection. You never know what kind of 'accidents' can happen. Remember, insurance is always money well spent.



Crime

Tourists are a prime target for carjackings and highway robberies. Carjackings are common in Vice City and tourists should use caution at all times.



Personal Safety

Always carry a weapon (Left mouse button to fire)
Remember, you can only pack one weapon of each
type at a time (one melée weapon, one handgun, etc).
Press Tab to replace your current selection with the new
one, extra ammo will transfer right over.

Money

Carry a lot of it, always cash, it looks good. Besides that, you'll need it as there is plenty to spend your money on in Vice City. You can never have too many clothes, cars, mansions, or places to hide out.



Hospitals

Hospitals are located throughout the city:

- Downtown
- Vice Point
- Ocean Beach
- Little Havana

Doing Business

When you arrive in town, no matter how experienced you are, you will need to make connections and schmooze to get your foot in the door. We suggest you go out, meet people, party with the right crowd to get to know what's going on in town.

Extra Work





Everyone has a quiet spell or has a job go bad and needs to make a bit of cash quick to see you through. Vice City is full of opportunities to make an

AREAS OF INTEREST



Little Haiti, unsurprisingly, is the centre of Haitian life in Vice City. If you don't speak much Creole you may need a phrase book, but it's well worth the trip, especially to visit Auntie Poulet for a bit of voodoo and gumbo.

Phil Cassidy's hang out is also located nearby.



Fancy a romantic stroll? A place you can make sure you aren't being followed? Need a great setting for a dramatic showdown? Or just want to take in the sunset, top up your tan or do a bit of bodybuilding?...head to the beach.



Shark attacks off Vice City happen a few times a year and there are more sharks out there than you would like to think – best advice: stay out of the water!



Cruising down Ocean Drive is a serious night out in Vice City. The strip's neon hotels and bars are full of Vice City's young and beautiful. Models, actors, tourists, dealers and millionaires, all out having a good time. During the day roller skaters line the beach front and bikini clad beauties stroll along the sand and fill the cafés.



The Cuban influence is strong throughout the city, but is particularly prevalent in the area that has come to be known as Little Havana. Spanish is the predominant language here and the majority of the inhabitants are of course Cuban exiles. We highly recommend that if you visit the neighbourhood, you take the time to visit Café Robina.



Home of Vice City's rich and powerful.



Vice City's skyline is, like most of Vice City, misleadingly beautiful. At night the buildings are illuminated and give an enticing illusion of glittering perfection.



Vice Port is located to the south of the city.

PLACES TO STAY



Hotels

Vice City has a variety of hotels, some more welcoming than others. Top of our recommended li is the Ocean View. Hotel which is comfortable but discreet. A good place to stay when you first arrive in town.







ENTERTAINMENT & NIGHTLIFE



Bars and Clubs

The Malibu club is Vice City's hottest night club. Door policy is strict, drinks are expensive, the women are beautiful.

Located in Vice Point.



The Greasy Chopper is the place you want to be if you're feeling up for a fight or screaming through Vice City on two wheels. Definitely a spot to hit for an exciting night out, but we recommend you wait for an invitation.



Regular Mitch Baker doesn't take kindly to strangers just wandering in off the street.

Located Downtown.



Restaurants

Café Robina serves the best, most authentic rice and beans north of Havana. Make sure you stop in for coffee if you're in the area.

Located in Little Havana.



Strip Joints

Vice City's favourite daughters, packed to the gills with silicone. But no touching.

Located in Ocean Beach.



The arena

Catch a show or enter the competitions.

Upcoming Events:

- Blood Ring Destruction Derby
- Dirt Ring Obstacle Course
- Hot Ring Stock Racing Located Downtown.



Dirttikes

Feed your inner redneck.

Located on Ocean Beach and in north Downtown.



Jack old rich dudes for their golf carts. Yeah, that's right, we said it. They can afford new ones.

Located in Vice Point.



Vice City Rocer Street Racing

Street racing is popular in Vice City. Locations and participants change frequently but you can usually find them posted on a notice board at Sunshine Autos.

SHOPPING

AMMU-NATION

Still the best place in town to get what you need to exercise your constitutional right to carry a lethal weapon.

Ammu-Nation locations around Vice City:

- North Point Ma
- Ocean Beach
- Downtown






If you are looking for more heavy-duty weaponry (and don't need retail customer service), visit Phil Cassidy's warehouse north of Little Haiti.



The North Point Mall

Rammed with every conceivable opportunity for a bit of retail therapy.







D.I.Y.? Use your imagination. Get yourself some equipment and put it to good use.



Raphael's

Sharp suits, smooth threads, prepare yourself for a night out in Vice City, you need to look good.







Serving downtown Vice City since 1968

LOCAL BUSINESSES



Locked out?

Cam Jones: locksmith




Need to go somewhere in a hurry?



Support the community.

Keep nice old Mr. Kelly in business.

LOCAL NEWS







InterGlobal Films, Inc.





Andy Thomson: dirums
Mark Farquhar: bass
Neil Mchaffie, Trevor McDonald:
thythm guitar
Trevor McDonald: lead guitar
Paul Mackie, Mark Farquhar, Trevor
McDonald, Neil Mchaffie: vocals
Written by: Allan Walker
Lyrics by: Dr Boogle

"DOWN DOWN" Andy Thomson: drums
Mark Farquhar: bass
Nell Mchaffie, Trevor McDonald:
trythm gultar
Trevor McDonald: lead gultar
Paul Mackie: vocals
Written by: Allan Walker, Paul Mackie,
Trevor McDonald
Arranged by: Paul Mackie, Trevor
McDonald

Andy Thomson: diums
Mark Farquhar: boss
Neil Mchaffie: hythm gultar
Trevor McDonald: lead gultar
Niall Mathewson: guest gultar
Paul Mackle: vocals
Paul Mackle, Mark Farquhar, Craig Conner,
Les Benzies, Colin Donald: backing vocals
Written by: Allan Walker, Craig Conner
Lyrics by: Allan Walker, Craig Conner
Lyrics by: Allan Walker, Craig Conner

Voices:

Jezz Torrent: Kevin McKidd Percy: Paul Mackie Dick: John Ritchie Willy: Mark Hanlon

ADVERTISERS' INDEX



PAY 'N' SPR **NEED REPAIRS. NEED TO LOSE A BIT NE LINWANTEN ATTENTION? VISIT A** PAY 'N' SPRAY NEAR YOU NOW!

MATTER TO US

V.C. 555 663 3896








The latest in surgical technology can now be used to reshape your face! It's called Plastic Surgery, Check out / Grand Theft Auto Vice City/Skins in your install directory. The 'Skins' should be 24-bit, 256x256 pixel BMP files. As a starting point to creating your new face, have a look at the default skin provided. Note the way the sections of the skin map to different parts of your body. Also keep in mind that the skin is duplicated across the vertical symmetry of your face, and in fact your whole body! So we only need to design one half. When you've got the new, less incriminating you perfectly designed, hit save, go back to Vice City, and select yourself from the Options menu. Keep in mind that your alter-ego will work with the Street Clothes outfit only, and remember... LOOKS ARE EVERYTHING!

Vice City Plastic Surgery









SOUNDS OF THE CITY

Wildstyle DJ: Mister Magic as himself Imaging voice-Frank Silvestro Imaging Production-Lazlow



TROUBLE FUNK Pump Me Up (Written by Avery, Reed, Fisher) Trouble Funk appears courtesy of Tufamorica, Inc

DAVY DMX One For The Treble (Vocal Mix) (Written by Davy Reeves) Davy DMX appears courtesy of Tufamorica, Inc.

CYBOTRON Clear (Written by Rik Davis, Juan Atkins) Cybotron appears courtesy of Fantasy Inc.

HASHIM Al-Naafiysh (The Soul) (Written by G. Calliste Jr.)
Hashim appears courtesy of Cutting Records

HERBIE HANCOCK Rockit (Written by Herbie Hancock, Bill Laswell, Michael Beinhorn)
Herbie Hancock appears courtesy of Columbia Records

AFRIKA BAMBAATAA & THE SOULSONIC FORCE
Looking For The Perfect Beat
(Written by Arthur Baker, John Robie)
Afrika Bambaataa & The Soulsonic Force appears courtesy of Warner Bros. Records Inc.

2 LIVE CREW Get It Girl (Written by L. Campbell) 2 Live Crew appears courtesy of Lill Joe Records, Inc.

RUN DMC ROCK BOX (Written by L.Smith, D.McDaniels, R.Rubin) Run DMC appears courtesy of Profile/Arista

MANTRONIX Bassline (Written by Curtis "Mantronik" Khaleel, MC Tee) Mantronix appears courtesy of Warlock Records, Inc.

TYRONE BRUNSON The Smurf (Composed by O. Redding III)
Tyrone Brunson appears courtesy of Epic Records

WHODINI Magic's Wand

ZAPP & ROGER More Bounce To The Ounce [Written by Roger Troutman]
Zapp & Roger appears courtesy of Warner Bros. Records Inc

GRANDMASTER FLASH & THE FURIOUS FIVE The Message

(Written by Fletcher, Glover, Robinson, Chase) Grand Master Flash & The Furious Five appears courtesy of Warner Bros. Records Inc.

KURTIS BLOW The Breaks (Written by Lawrence Smith, J.B. Moore, Kurtis Blow, Robert Ford, Russell Simmons) Kurtis Blow appears courtesy of Universal Music Group

MAN PARRISH Hip Hop Be Bop (Don't Stop) (Written by M. Parrish, Robie, Raul A. Rodriguez)

Man Parrish appears courtesy of Unidisc Music Inc.





Written by: Dan Houser and Lazlow Produced and edited by: Lazlow

D.J Amy Sheckenhausen: Levna Weber Jez Torrent: Kevin McKldd Mandy: Colleen Corbett Michelle Carapadis: Mary Birdsong Gethsemanee: Lynn Lipton Claude Maginot: John Mauceri Thor: Frank Fava

Radio Callers: Couzin Ed, Josh Clark, Jason Buhrmester, Juan Aller, Wayne Oliver, Susan Lewis, Gillian Telling, Tom Murray, Mike Ferrante Sr., Emmanuel Goldstein, Dan Houser, Nick Mandelos, Gerry Cosgrove, Mike Palermo, Porkchop, Keith Broadas



Fever 105 DJ: Oliver 'Ladykiller' Biscuit: Julius Dyson Imaging voice male: Fd McMann Imaging voice female: Shawnee Smith Imaging production: Listen Kitchen

WHISPERS And The Beat Goes On (Written by L. Sylvers III, S. Shockley, W. Shelby) Whispers appears courtesy of Capitol Records

FAT LARRY'S BAND Act Like You Know Composed by T. Price, N. Martinelli, M. Birts Fat Larry's Band appears courtesy of Unidisc Music, Inc.

OLIVER CHEATHAM Get Down Saturday Night (Written by K. McCord, Oliver Cheatham) Oliver Cheatham appears courtesy of Universal Music Group

THE POINTER SISTERS Automatic (Written by Patrick Walsh, Mark Goldenberg) The Pointer Sisters appears courtesy of The RCA Records Label, Under license from BMG Special Products

RENE & ANGELA I'll Be Good (Written by Rene Moore, Angela Winbush Rene & Angela appears courtesy of Universal Music Group

MARY JANE GIRLS All Night Long (Written by Rick Jame

Mary Jane Girls appears courtesy of Universal Music Group RICK JAMES Ghetto Life (Written by Rick James)

Rick James appears courtesy of Universal Music Group

MICHAEL JACKSON Wanna Be Startin' Somethin' Written by M. Jackson

Michael Jackson appears courtesy of Epic Records

EVELYN 'CHAMPAGNE' KING Shame

(Written by J.H. Fitch, R. Cross Evelyn "Champagne" King appears courtesy of The RCA Records Label, Under license from BMG Special Products

TEENA MARIE Behind The Groove (Written by Mary C. Brockert, Richard Rudolph) Teena Marie appears courtesy of Universal Music Group

> MTUME Juicy Fruit
> (Music and Lyrics by James Mtume) Mtume appears courtesy of Epic Records

KOOL & THE GANG Summer Madness (Written by R.A. Westfield, A. Taylor, C.E. Smith, R.N. Bell, R.E. "Kool" Bell, G.M. Brown, D.R. Thomas, R.S. Mickensj Kool & The Gang appears courtesy of Universal Music Group

> IN DEEP Last Night A DJ Saved My LIfe (Written by M. Cleveland In Deep appears courtesy of Unidisc Music, Inc.

TWISTED SISTER | Wanna Rock (Written by Dee Snider)
Twisted Sister appears courtesy of Atlantic Recording Corp.

MÖTLEY CRÜE Too Young to Fall in Love

(Written by Nikki Šlox)
Mötley Crüe appears courtesy of Leftbank Records doing business as Beyond Music

> QUIET RIOT Cum On Feel The Noise (Written by N. Holder, J. Lea)
> Quiet Riot appears courtesy of PortraitiEpic Records

THE CULT She Sells Sanctuary (written by I. Astbury, B. Duffy)
The Cult appears courtesy of Beggars Banquet

OZZY OSBOURNE Bark At The Moon (Written by O. Osbourne) Ozzy Osbourne appears courtesy of Epic Records

ROCKSTAR'S LOVEFIST Dangerous Bastard (written by Allan Walker) Rockstar's Lovefist appears courtesy of Rockstar North

IRON MAIDEN 2 Minutes To Midnight Iron Maiden appears courtesy of Sanctuary Records

LOVERBOY Working for the Weekend Written by Paul Dean, Matthew Frenette, Mike Renoj Loverboy appears courtesy of Columbia Records

ALCATRAZZ God Bless Video (Written by G. Bonnet, S. Val) Alcatrazz appears courtesy of Capital Records under license from EMI-Capital Music Special Markets

> TESLA Cumin' Atcha Live (Written by Frank Hannon, Jeff Keith, Brian Wheat) Tesla appears courtesy of Universal Music Group

AUTOGRAPH Turn Up The Radio Autoconarm until op the recallo (Written by Steven Plunkett, Randy Rand, Steve Isham, Steve Lynch, Kenl Richards) Autograph appears courtery of The RCA Records Label, Under license from BMG Special Products

MEGADETH Peace Sells
(Written by Mustaine)
Megadeth appears courtesy of Capitol Records, Under License From EMI-Capitol Music Special Markets

ANTHRAX Madhouse

Anthrax appears courtesy of Island Def Jam Music Group

SLAYER Raining Blood (Lyrics by K. King; Music and Lyrics by J. Hanneman) Slayer appears courtesy of Island Def Jam Music Group

JUDAS PRIEST You've Got Another Thing Comin' (Written by G. Tijoton, R. Halford, K.K. Downing)
Judas Priest appears courtesy of Columbia Records

ROCKSTAR'S LOVEFIST Fist Fury

(Written by Allan Walker)
Rockstar's Lovefist appears courtesy of Rockstar North

DAVID LEE ROTH Yankee Rose (Lyrics by S. Val; Written by D.L. Roth)
David Lee Roth appears courtesy of Warner Bros. Records Inc.



VRock DJ: Lazlow as Himself Imaging voice-Joe Kelly Imagina Production-Jonathan Hanst

SOUNDS OF THE CITY



Written by: Dan Houser and Lazlow Produced by: Lazlow

Maurice Chavez: Phillip Anthony Rodriguez Jonathan Freeloader: Patrick Olsen Michelle Montanius: Kelly Guest Rep. Alex Shrub: Chris Lucos Callum Crayshaw: Sean Modica John F. Hickory: LJ Gansen Pastor Richards: David Green Jan Brown: Maureen Silliman Barry Stark: Renaud Sebbane Jenny Louise Crab: Mary Birdsong Konstantinos Smith: Konstantinos.com Jeremy Robard: Peter Silvestro



CACHAO A GOZAT CON IVII COMDO (Written by I. Lupez) Cachao annears courtesy of Crescent Moon/Folc Records

ALPHA BANDITOS The Bullís Wrong
(Written by Stuart Ross)
Alpha Banditos appears courtesy of Rockstar North

Alpha Bandifos appears courtesy of Rockstar North

TRES APENAS COMO ESO Yo Te Mire

penas como eso appears courtesy or Rockstar North

(Written by E. Deodato)

Deodato appears courtesy of Epic Records

MONGO SANTAMARIA Mama Papa Tu (Written by Norman Simmons) Mongo Santamaria appears courtesy of Columbia Recon

MONGO SANTAMARIA Me & You Baby (Picao Y Tostao) (Witten by Mongo Santamaria) Mongo Santamaria appears courtesy of Columbia Records

> MACHITO & HIS AFRO-CUBAN ORCHESTRA Mambo Mucho Mambo (Written by Rafael Blanco Suazo)

UNAESTA La Vida Es Una Lenteja (Written by Craig Conner) Unaesta appears courtesy of Rockstar North

LONNIE LISTON SMITH Expansions (Written by Lonnie Liston Smith) Lonnie Liston Smith appears courtesy of BMG

(Written by C. Valdes)
Irakere appears courtesy of Columbia Records

(Written by E. Deodato)

Deodato appears courtesy of Epic Record

(Written by Roman C. Roberto)

xavier Cugat & His Orchestra appears courtesy of Columbia Recor

PNC Productions & Egrem

(Written by Tito Puente) Tito Puente appears courtesy of BMG U.S. Latin Emotion 98.3 DJ: Fernando- Frank Chavez Imaging voice-Jen Sweeney Imaging production-Jonathan Hanst

FOREIGNER Waiting For A Girl Like You (Written by Mick Jones, Lou Gramm) Foreigner appears courtesy of Atlantic Recording Corporation

> KATE BUSH Wow (Written by K. Bush) Kate Bush appears courtesy of EMI America

SQUEEZE Tempted (Written by Chris Difford, Glenn Tilbrook) Squeeze appears courtesy of Universal Music Group

Squeeze appears courtesy of Universal Music Group

REO SPEEDWAGON Keep On Loving You

REO Speedwagon appears courtesy of Epic Records

CUTTING CREW (I Just) Died In Your Arms

(Written by Eede) Cutting Crew appears courtesy of EMI America

ROXY MUSIC More Than This (Written by Bryan Ferry) Roxy Music appears courtesy of Virgin Records

TOTO Africa (Written by D. Palch, J. Porcaro) Toto appears courtesy of Columbia Records

MR. MISTER Broken Wings
(Written by Richard Page, Steven George, John Lang)
Mr. Mister appears courtesy of The RCA Record stabel, Under license

JOHN WAITE Missing You (Written by John Waite, Charles Sandford, Mark Leonard) John Waite appears courtesy of EMI America

JAN HAMMER Crockett's Theme
(Witten by Jan Hammer)
Jan Hammer appears courtesy of Universal Music Group

NIGHT RANGER Sister Christian (Written by Kelly Keagy) Night Ranger appears courtesy of MCA Records Under License from Universal Music Enterprises

> LUTHER VANDROSS Never Too Much (Written by L. Vandross) Luther Vandross appears courtesy of Epic Records





FRANKIE GOES TO HOLLYWOOD Two Tribes

Frankie Goes To Hollywood appears courtesy of ZTT Records Ltd.

SIGUE SIGUE SPUTNIK Love Missile F1-11

Sigue Sigue Sputnik appears courtesy of Capitol Records under license from EMI-Capitol Music Special Markets

GARY NUMAN Cars

Gary Numan appears courtesy of Beggars Banquet

THE HUMAN LEAGUE (Keep Feeling) Fascination (Written by J. Callis, P. Oakey) The Human League appears courtesy of EMI Records Ltd.

BLONDIE Atomic (Written by Deborah Harry, Jimmy Destri)

Blondle appears of courtesy of Chrysalls Music Inc. **NENA** 99 Luftballons

(Composed by Joern U. Fahrenkrog-Petersen; Lyrics by Carlos Karges)

Nena appears courtesy of Epic Records

KIM WILDE Kids In America

Kim Wilde appears of courtesy of EMI Records Ltd. TEARS FOR FEARS Pale Shelter

Tears For Fears appears of courtesy of Universal Music Group

COREY HART Sunglasses At Night Corey Hart appears courtesy of EMI America

ABC Poison Arrow ABC appear courtesy of Universal Music Group

A FLOCK OF SEAGULLS | I Ran (So Far Away) (Written by Alister Score, Paul Reynolds, Michael Score Francis Maudsley)

A Flock Of Seagulls appears courtesy of Zomba Recording Corporation

THE PSYCHEDELIC FURS Love Mv Wav (Written by Timothy Butler, Richard Butler, John Ashton, Vincent Davey, Duncan Kilburn, Roger Morris) The Psychedelic Furs appears courtesy of Columbia Records

> **ANIMOTION** Obsession en by H. Knight, M. Des Bai

Animotion appears courtesy of Universal Music Group SPANDAU BALLET Gold

(Written by G. Kemp)
Spandau Ballet appears courtesy of EMI Commercial Markets

THOMAS DOLBY Hyperactive! Thomas Dolby appears courtesy of EMI Records Ltd.

ROMEO VOID Never Say Never (Written by Debora Iyall, Larry Carter, Benjamin Bossi, Frank Zincavage, Peter Woods) Romeo Void appears courtesy of Columbia Records

Wave 103 DJ: Adam First-Jamie Canfield Imaging voice-Jen Sweeney Imaging production-Jonathan Hanst

Play your own music: any valid mp3 or wav file (or shortcuts to valid mp3 or wav files) placed into the (Frand Theff Auto Vice City/mp3) directory will be treated by Grand Theff Auto Vice City as an "mp3" radio station. These shortcuts can be local shortcuts, or shortcuts to a file on a LAN.

RADIO COMMERCIALS

Written by: Dan Houser and Lazlow Produced by: Lazlow

Additional Jingles produced by: Craig Conner Commercial Voices:

Adam Davidson, Alex Anthony, Alice Saltzman, Amy Salzman, Kate Dukich, Aran Ronicle, Barb Jones, Ben Krech, Brian Thomas, Brock Yoder, Chris Ferrante, Craia Conner, Dave Ryan, David Green, Doris Woo, Douglas Harrison, Ed McMann, Frank Chavez, Frank Fava, Gene Hilgreen, Greg Schweizer, Hunter Platin, James Ferrante, Jeff Berlin, Jeff Rosa, Joe Kelly, John Mauceri, Josh Clark, Julie Wemyss, Kevin Straley, Kim Gurney, Lance Williams, Laura Paterson, Lazlow, Lisa Ortiz, Lorna Jordan, Lucien Jones, Maureen Silliman, Mike Ferrante Jr., Pete Gustin, Peter Silvestro, Raff Crolla, Randy Johnson, Richard Kruger, Ron Reeve, Shelley Miller, Sky, TJ Allard

Audio recorded at Digital Arts Studios, NYC, Track 9 Studios, NYC, Weddington Multimedia, Los Angeles, Sync Sound,

Thanks to Axel Ericson and Won Lee @ Digital Arts, Paul Vasquez @ Track 9 Studios, John Bowen and John Hassler

Radio Commercial Singers: Raff Crolla, Aron Ronicle, Julie Wemvss Police Contoller: Silva Solas Beatbox: Robbott de Negro

Producers for Rockstar Games: Dan Houser and Lazlow Producer for Rockstar North: Craig Conner DJ Banter and Imaging: Witten by Dan Houser and Lazlow



VICE CITY PERSONALS

ROCKSTAR NORTH

Producer: Leslie Benzies

Art Director: Aaron Garbut

Technical Directors: Obbe Vermeij, Adam Fowler

Map Designers: Adam Cochrane, Nik Taylor, Gary McAdam, Keiran Baillie, Alisdair Wood, Andrew Soosay, Steven Muholland, Wayland Standing, Campbell J. Dick. Mark Diamond

Graphic Designer: Stuart Petri

Lead vehicle designer: Paul Kurowski

Vehicle designers: Jolyon Orme, Alan Duncan

Lead character designer: Ian McQue

Character designers: Toks Solarin, Alan Davidson

Lead Animator: Alex Horton

Animators: Lee Montgomery, Duncan Shields, Gus Braid

Lead programmer: Alexander Roger

Programmers: Graeme Williamson, Barane Chan, Derek Payne, Gordon Yeoman, Alan Campbell, Mark Hanlon,

Andrzej Madajczyk, Wayne Martin

Audio: Allan Walker, Craig Conner, Raymond Usher,

Stuart Ross, Will Morton

Written by: Dan Houser and James Worrall

Mission design: Andrew Duthie, Craig Filshie, William Mills, Chris Rothwell, Imran Sarwar,

James Worrall, John Haime

QA Manager: Craig Arbuthnott

Lead QA: Neil Corbett, Kevin Wong

QA: David Beddoes, David Watson, Barry Clark, Ross Sparrow, James Allan, Neil Meikle

Additional Art: Tony Porter, Craig Moore

Lead technical support: Lorraine Rov

Technical support: Christine Chalmers

Development Director: Leslie Benzies

Studio Director: Andrew Semple

Office Support: Kim Gurney, Cassie Oliver

ROCKSTAR NYC

Executive Producer: Sam Houser

Producer: Dan Houser

Associate Producer: Jeremy Pope

VP of Development: Jamie King

Chief Technology Officer: Gary J. Foreman

Director of Quality Assurance: Jeff Rosa

Lead Analyst: Richard Huie

Rockstar Test Team: Joe Greene, Brian Planer, Elizabeth Satterwhite, Jameel Vega, Mike Hong, Lee Cummings,

Lance Williams

Research and Analysis: Joe Howell, Adam Davidson,

Marc Fernandez

Technical Manager: Sandeep Bisla

Production Team: Terry Donovan, Jenefer Gross, Jung Kwak, Jeff Castaneda, Adam Tedman, Jennifer Kolbe, David Yu, Laura Paterson, Devin Winterbottom, Brian Wood, Renaud Sebanne, Richard Kruger, Jerry Luna, Michael Camevole, Stuart Petri, Greg Lau, Futaba Hayashi, Jeff Williams, Carly Slater, Daniel Einzig, Stanton Sarjeant, Jacen Burrows, Jeronimo Barrera, Devin Bennett, Chris Carro, Susan Lawis.

Cover Art: Stephen Bliss

Rockstar Games Intro Animation by: Brian Shelton

CUT SCENES:

Written by: Dan Houser and James Worrall

Audio Directed by: Dan Houser and Navid Khonsari

Produced by: Jamie King

Talent procurement: Jamie King, Sean Macaluso

CAST:

Tommy Vercetti: Ray Liotta Ken Rosenberg: Bill Fichtner Sonny Forelli: Tom Sizemore Steve Scott: Dennis Hopper Avery Carrington: Burt Reynolds Ricardo Diaz: Luis Guzman

Ricardo Diaz: Luis Guzman
Lance Vance: Philip Michael Thomas
Colonel Juan Cortez: Robert Davi
Umberto Robina: Danny Trejo
Phil Cassidy: Gary Busey
Mitch Baker: Lee Majors
Mercedes Cortez: Faliruza Balk
Kent Paul: Danny Dyer

Kent Paul: Danny Dyer Jezz Torrent: Kevin McKidd Taxi Controller: Deborah Harry Candy Suxxx: Jenna Jameson BJ Smith: Lawrence Taylor

Auntie Poulet: Youree Cleomili Harris

SUPPORTING CHARACTERS:

Supplier: Armando Riesco Cougar: Blayne Perry Hilary: Charles Tucker

Congressman Alex Shrub: Chris Lucas

Old Man Kelly: George Dicenzo Cam Jones: Greg Sims

Cam Jones: Greg Sims Psycho: Hunter Platin

Maude the Ice Cream Lady: Jane Gennaro

Jethro: John Zurhellen Gonzales: Jorge Pupo Dwayne: Navid Khonsari Dick: Peter McKay

Mike the Goon/Porn Guy: Robert Cihra

Percy: Russell Foreman Stalker:Will Morton

MOTION CAPTURE:

Technical Direction by: Alex Horton Directed by: Navid Khonsari Produced by: Jamie Kina

Recorded at Perspective Studios, Brooklyn

Motion Capture Actors: Blayne Perry, Jonathon Sale, Charles Tucker, Eddle Marrero, William McCall, Jorge Pupo, Robert Jackson, Tara Radcliffe, Jenifer Gambetese, Kiis Achevarria, Ali Ordoubadi, Kahleem Poole

Additional Cut Scene Lip-Sync Animation:

Cosgrove Hall Films

Producer: Owen Ballhatchet

Senior Animator: Jon Turner

Animators: Richard Drumm, Dave Brown, Mair Thomas,

Prashant Patel

Audio Technology Consultant:

Rik Ede for Gamesound Ltd.

DTS Integration Support:
Ted Laverty for DTS, Chris Greer for DTS,

Jason Page for SCEE

PEDESTRIAN DIALOGUE:

Written by: Dan Houser, Marc Fernandez, Gillian Telling, and Navid Konsari with help from Lance Williams, Jeremy Pope, and Jenny Jemison

Directed by: Dan Houser, Craig Connor, Marc

Fernandez, and Allen Walker

Produced by: Renaud Sebanne

Pedestrians: Adam Davidson, Adam Watkins, Alejandro K. Brown, Alex Anthony Sioukas, Alex Garcia, Alice Saltzman, Alison Clihra, Arny Salimo, Arny Salzman, Andiea Videla, Anthony Atti, Anthony Rivera, Bijan Shams, Blayne Perry, Brett Bisagna, Breye Marta, Bitan Panen, Brock Voder, Carey Berlini, Chaitsse Lambert, Chris DiFat, Chris Reisenberger, Christopher Broday, Christopher Carro, Cynthia Greene, David Dean Chottlifeld, Jr., David Harrison, David Wiley, Deborah Collins, Debranda Chaney-Giles, Demetra Koukoulas, Denise Rosado, Devin Bennett, Devin Winterbothorn, Doris Woo, Douglas Harrison, Duncan Coutts, Dupe Ajayi, Edwin Aveilaneda, Elizabeth Howell, Elizabeth Satterwhite, Eric Nagle, Esteban Karplus, F. Font, Furlaba Hayashi, Genel Hilgreen, Gerald Cosgrove,

Gerard Luna, Gillian Telling, Gregg Carlucci, Gregory Clervoix, Jr., Gregory Schweizer, Hadley Tomicki, J. Rossett, Jameel Vega, Jason Jones, Jeff Rosa, Jennifer Jemison, Jeremy Taggert, Jessica Rider, Joseph Greene, Joseph Howell, Kate Dukich, Kel O'Neill, Kevin Hopkins, Kim Gurney, LaDawn James, Lance Williams, Laura Bubbles, Laura Patterson, Lee Cummings, Leticia L. Young, Lindsay Kennedy, Lisa Oritz, Lorna Jordan, Lucio Amadio, Marco Fernandez, Mariko Tanaka, Marlon Matthews, Mary Telling, Masayoshi Mitsuyama, Matthew Chung, Max Allstadt, Max Bogdanov, Melissa Alvarez, Michael May, Michael Rothstein, Miguel Vidal, Mike Federline, Natalie Descalzo, N'Gai Members, Nicolas Mallo, Noelle Sadler, Norbert Morivan, Oswald Greene, Jr., Peter McKay, Peter Appel, Preston Savarese, Rafael Gonzales, Randy Johnson, Rey Concepcion, Richard Kroger, Rob Tibbs, Robert Jackson, Robert Schuler, Ross A. McIntvre, Russell Foreman, Ruth Nunez, Salvadore Suazo, Sam White, Santos Gonzales, Scott Smith, Seymour Frailman, Spelman Brauman, Stephanie Telling, Steve Knezevich, Steve Robert, Sumiko Yasuda, Susan Lewis, Svlvia Colacios, Tomoko Miyazaki, Tron, Verdel Hale, Yves Mondesir, 7eno Leinfelder

ROCKSTAR LONDON

Neil Stephen, Nijiko Walker, Hamish Brown, Hugh Michaels, Lucien King, Amy Curtin, Chris Wood

EUROPEAN TEAM

Gary Lewis, Christoph Hartmann, Jochen Till, Karl Unterholzner, Serhad Koro, Jon Broadbridge, Chris Madgwick, James Crocker, Julian Hoddy, Matthias Wehner, Andreas Traxler, Jochen Färber, Alexander Harlander, Hendrik Lesser, Hans Schneck, Johannes Deny, Nasko Fejza, Véronique Lallier, Matthias Bellone, Elena Mortacchi, Giovanni Oldani, Monica Puricelli, David Powell, Leanne Pine, Christine Zambesi, Debbie Jones, Anthony Dodd, Malike Köhler. Onno Bos

TAKE 2 QA EUROPE:

Mark Lloyd, Lee Johnson, Phil Alexander, Charlle Kinloch, Denby Grace, Christopher Brown, Jim Cree, Paul Byers, Michael Emery, Kevin Hobson, Matt Hewitt, Timothy Bates, Andy Mason, Phil Deane, Johnathon Stones, Rob Dunkin, Antoine Cabrol, Pasauale Stacchiotti. Enrique Fernandez

Special thanks to: Tommy Mottola, Michele Anthony, Steve Barnett, Chuck Fleckenstein, Rita Liberator, Martin & Claire Logan, Sandra Hutton, Christine Davidson, Alan, Red & BigFoot, Le T, Colin Donald, Kerry Stallwood, Alan McGregor, Chris Morton, Ernil Busse, Liezl Jacainto, Ernily Baillie, Kevin Archibald, Morag Kerr, Cath Walker, Tim McGorff, Iso Bar, Waterline, Cameoe, News Cafe, The Pond, Pevo, Budget Video Rentals, Lorna's scooter, Kevin Yun, Erick Cobbs, Randy Blake, Brandon Lirn, Brandon Fenol, Michael Manole, Aletheia Simonson, John Jansen

Fansite Thanks:

www.gtavice.com www.gouranga.com www.gtascraper.com www.gta-3.com www.gta.pl www.gtagaming.com www.gtawh.com



CUSTOMER SUPPORT

Every effort has been made to make our products as compatible with current hardware as possible. However if you are experiencing problems with running of one of our titles you may contact our Technical Support staff in one of several ways:

Before contacting Technical Support, please be prepared. In order to assist you as efficiently as possible, we will need to know as much information about your computer and the problem as possible. If you can not provide the information in the check list below, then please contact your computer manufacturers technical support department before contacting Take 2 Interactive, otherwise we will be unable to solve your problem.

THE INFORMATION THAT WE WILL REQUIRE IS AS FOLLOWS:

Contact Details:

- Your name
- · e-mail address, daytime telephone number or postal address
- If you are from outside the UK, please specify which country you are contacting us from and the language version of the game you are playing.

SYSTEM DETAILS:

- · PC Brand Name and model
- Processor speed and manufacturer
- · CD-ROM Drive speed and manufacturer
- · Total amount of system RAM
- . The make and model of your Video Card / 3D Accelerator together with amount of Video RAM
- The make and model of your Sound Card
- · Mouse and driver information.

Please describe the circumstances, including any error messages, of your problem as clearly as possible.

NOTE: PLEASE DO NOT CONTACT TAKE 2'S TECHNICAL SUPPORT STAFF IN SEARCH OF GAME HINTS. They are neither permitted nor qualified to supply such information.

OUR TECHNICAL SUPPORT CONTACT DETAILS:

Post:Take 2 Interactive Technical Support	
	Unit A, Sovereign Park
	Brenda Road
	Hartlepool
	TS25 1NN
Telephone:	(0870) 1242222 / calls charged at national rate
	(7 days a week from 8am to 10pm (GMT) excluding bank holidays)
Fax:	01429 233677
Email:	take2@startekeurope.com
	tech.support@take2europe.com
Web Address:	www.take2games.co.uk

LIMITED SOFTWARE WARRANTY AND LICENSE AGREEMENT

This LIMITED SOFTWARE WARRANTY AND LICENSE AGREEMENT (this "Agreement"), including the Limited Warranty and other special provisions, is a legal agreement between You (either an individual or an entity) and Take 2 Interactive Software (the "Owner") regarding this software product and the materials contained therein and related thereto. Your act of installing and/or otherwise using the software constitutes Your agreement to be bound by the terms of this Agreement, If You do not agree to the terms of this Agreement, promptly return the software packaging and the accompanying materials (including any hardware, manuals, other written materials and packaging) to the place You obtained them, along with your receipt, for a full refund.

Grant of Limited Non-Exclusive License. This Agreement permits You to use one (1) copy of the software program(s) (the "SOFIWARE") included in this package for your personal use on a single home or portable computer. The SOFIWARE is in "use" on a computer when it is loaded into temporary memory (i.e., RAM) or installed into the permanent memory (i.e., hard disk, CD-ROM, or other storage device) of that computer. Installation on a network server is strictly prohibited, except under a special and separate network license obtained from Owner; this Agreement shall not serve as such necessary special network license. Installation on a network server constitutes "use" that must comply with the terms of this Agreement. This license is not a sale of the original SOFIWARE or any copy thereof.

Intellectual Property Ownership. Owner retains all right, title and interest to this SOFTWARE and the accompanying manual(s), packaging and other written materials (collectively, the "ACCOMPANYING MATERIALS"), including, but not limited to, all copyrights, trademarks, trade secrets, trade names, proprietary rights, patents, titles, computer codes, audiovisual effects, themes, characters, character names, stories, dialog, settings, artwork, sounds effects, musical works, and moral rights. The SOFTWARE and ACCOMPANYING MATERIALS are protected by United States copyright law and applicable copyright laws and treaties throughout the World. All rights are reserved. The SOFTWARE and ACCOMPANYING MATERIALS may not be copied or reproduced in any manner or medium, in whole or in part, without prior written consent from Owner. Any persons copyring or reproducing all or any portion of the SOFTWARE or ACCOMPANYING MATERIALS, in any manner or medium, will be willfully violating the copyright laws and may be subject to civil or criminal penalties.

SOFTWARE Backup or Archiving. After You install the SOFTWARE into the permanent memory of a computer, You may keep and use the original disk(s) and/or CD-ROM (the "Storage Media") only for backup or archival purposes

Restrictions. Other than as provided specifically in this Agreement, You are not permitted to copy or otherwise reproduce the SOFTWARE or ACCOMPANYING MATERIALS: modify or prepare derivative copies based on the SOFTWARE or ACCOMPANYING MATERIALS: distribute copies of the SOFTWARE or ACCOMPANYING MATERIALS by sale or other transfer of ownership; rent, lease, or lend the SOFTWARE or ACCOMPANYING MATERIALS; or to display the SOFTWARE or ACCOMPANYING MATERIALS publicly. You are expressly prohibited from transmitting the SOFTWARE or ACCOMPANYING MATERIALS electronically or otherwise over the Internet or through any other media or to any other party. You are expressly prohibited from selling or using any characters or other components of the game for any purpose. You are expressly prohibited from selling or otherwise profiting from any levels, add-on packs, sequels or other items based upon or related to the SOFTWARE and ACCOMPANYING MATERIALS or created by utilization of the SOFTWARE's level editor. If you create levels, add-on packs, sequels or other items to the Software using the SOFTWARE's level editor, including the construction of new levels (collectively, the "Modifications"), you are subject to the following restrictions: (i) the SOFTWARE's level editor and associated development tools and documentation (collectively "SDK") are considered separate from the SOFTWARE in the sense that they are not guaranteed or supported by the OWNER. However, the OWNER retains all copyrights and intellectual rights to the SDK, as stated in this license, (ii) your Modifications must require a full, registered copy of the Software to run; (iii) you may not distribute a Modification that contains an executable file which has been changed or modified in any way; (iv) your Modifications must not contain any libelous, defamatory or other illegal material, material that is scandalous or invades the rights of privacy or publicity of any third party, or contain any trademarks, copyrightprotected work or other property of third parties; (v) your Modifications must be distributed solely for free. Neither you nor any other person or party may sell them to anyone, commercially exploit them in any way, or charge anyone for using them without a license from the OWNER. OWNER encourages noncommercial distribution of quality Modifications. If you desire to commercially distribute your Modifications, please contact OWNER at the address below for the terms and conditions under which the Modifications may be commercially distributed; (vi) your Modifications shall not be supported by the OWNER. The prohibitions and restrictions in this Section apply to anyone in possession of the Software or any of your Modifications. YOU ARE NOT PERMITTED TO REVERSE ENGINEER, DECOMPILE OR DISASSEMBLE THE SOFTWARE IN ANY WAY. Any copying of the SOFTWARE or ACCOMPANYING MATERIALS not specifically allowed in this Agreement is a violation of this Agreement.






Pay 'n' Spray auto shop • various locations
Need repairs? Need to lose a bit of unwanted attention? Visit a Pay 'n'



Clothing Shops Rafael's and other fine stores Sharp suits, smooth threads, prepare yourself for a night out in Vice City, you need to look good. Choose from a wide variety of locations and styles.



CITY ORIENTATI GETTING AROUND THE CITY / KEY TO SYMBOLS



The reigning hotspot in Vice Point, this neon-lit paradise lives up to its hype. The bar room does more mingling than dancing, although the mood loosens up as the hours pass. "Casual chic" dress code in effect: jeans, sneakers, hats and self-effacing demeanour frowned upon. Open Sun.-Sat. from 10pm. Cover \$20 and up.

SPONSORS

Ammu-Nation
gunshop/hardware store •
various locations Ammu-Nation's still the best place in town to get what you need to exercise your constitutional right to

Bunch Of Tools D.I.Y.? Use your imagination. Get yourself some equipment at Bunch Of Tools and put it to good use.

AMMU-NATION



located in Downtown, Vice Point, Ocean Beach, Little Havana For when you really get knocked around, whether it be an auto wreck, a touch of police brutality, shark attack, or multiple gunshot wounds to the head.








Police Station

located in Washington Beach, Vice Point, Downtown, and Little Havana The police in Vice City are tough and aren't afraid of calling for backup, before you know it a minor infringement can escalate into a full-blown showdown.



Hyman Memorial Stadium located Downtown
Catch a show or enter one of the

competitions: Blood Ring Destruction Derby, Dirt Ring Obstacle Course, or Hot Ring Stock Racing.















