





Enter the code above to access the UFC® Undisputed 2010™ online game features:

- · Create or join an Online Camp
 - · Train, Spar & Chat with other camp members
 - · Get a leg up in Career Mode by sparring with camp members between career events
 - · Work with camp members to achieve Camp Milestones & Achievements
 - · Compete with other Camps to dominate the Camp & Individual Leader Boards
- Challenge others in Online Exhibition Mode

Visit ufcundisputed.com for more details.


Please note - Online access only available with use of a single-use access code included with original retail purchase. Additional codes can be obtained online for an additional cost if necessary.

Join the official UFC® Undisputed™ community to manage your fight camps, participate in tournaments, and win great prizes: community.ufcundisputed.com

Xbox, Xbox 360, Xbox LIVE, and the Xbox logos are trademarks of the Microsoft group of companies and are used under license from Microsoft.







WARNING Before playing this game, read the Xbox 360® console and accessory manuals for important safety and health information. Keep all manuals for future reference. For replacement console and accessory manuals, go to www.xbox.com/support.

Important Health Warning About Playing Video Games

Photosensitive seizures

A very small percentage of people may experience a seizure when exposed to certain visual images, including flashing lights or patterns that may appear in video games. Even people who have no history of seizures or epilepsy may have an undiagnosed condition that can cause these "photosensitive epileptic seizures" while watching video games.

These seizures may have a variety of symptoms, including lightheadedness, altered vision, eye or face twitching, jerking or shaking of arms or legs, disorientation, confusion, or momentary loss of awareness. Seizures may also cause loss of consciousness or convulsions that can lead to injury from falling down or striking nearby objects.

Immediately stop playing and consult a doctor if you experience any of these symptoms. Parents should watch for or ask their children about the above symptoms—children and teenagers are more likely than adults to experience these seizures. The risk of photosensitive epileptic seizures may be reduced by taking the following precautions: Sit farther from the screen; use a smaller screen; play in a well-lit room; do not play when you are drowsy or fatigued.

If you or any of your relatives have a history of seizures or epilepsy, consult a doctor before playing.

ESRB Game Ratings

The Entertainment Software Rating Board (ESRB) ratings are designed to provide consumers, especially parents, with concise, impartial guidance about the age-appropriateness and content of computer and video games. This information can help consumers make informed purchase decisions about which games they deem suitable for their children and families.

ESRB ratings have two equal parts:

- Rating Symbols suggest age appropriateness for the game. These symbols
 appear on the front of virtually every game box available for retail sale or
 rental in the United States and Canada.
- Content Descriptors indicate elements in a game that may have triggered a
 particular rating and/or may be of interest or concern. The descriptors appear
 on the back of the box next to the rating symbol.



For more information, visit www.ESRB.org.

TABLE OF CONTENTS

XBOX 360 CONTROLLER	2
XBOX LIVE	2
GAME CONTROLS	3
NAVIGATION	3
STANDING	3
GRAPPLING	4
SUBMISSION	4
QUICK TIPS	5
MAIN MENU	8
WARRANTY	13

Please refer to http://www.ufcundisputed.com/manual for the most up to date tips, tricks and strategies on completely mastering UFC® Undisputed™ 2010.











Ultimate Fighting Championship®, Ultimate Fighting®, UFC®, The Ultimate Fighter®, Submission®, As Real As It Gets®, Zuffa™, The Octagon™ and the eight-sided competition mat and cage design are registered trademarks, trademarks, trademarks, redemarks owned exclusively by Zulfa, LLC and siffiliated entities in the United States and other jurisdictions. All Other marks referenced herein may be the property of Zulfa, LLC or other respective owners.

Any use of the preceding copyrighted program, trademarks, trade dress, or other intellectual property owned by Zuffa, LLC is strictly prohibited without the express written consent of Zuffa. All rights are hereby expressly reserved.

Game and Software © 2010 THQ Inc. © 2010 Zuffa, LLC. All Rights Reserved. Developed by YUKE'S Co., Ltd. VUKE'S Co., Ltd. and its logo are trademarks and/or registered trademarks of YUKE'S Co., Ltd. Dolby and the double-D symbol are trademarks of Dolby Laboratories. Uses Bink Video. Copyright © 1997-2010 by RAD Game Tools, Inc. Wivise © 2006-2010 Audiokenetic Inc. All rights reserved. THQ and the THQ logo are trademarks and/or registered trademarks of THQ Inc. All Rights Reserved. All other trademarks, trade dress, service marks, logos and copyrights are property of their respective owners.

Ogg Vorbis © 2009, Xiph.Org Foundation

Redistribution and use in source and binary forms, with or without modification, are permitted provided that the following conditions are met:

- Redistributions of source code must retain the above copyright notice, this list of conditions and the following disclaimer.

 Redistributions in binary form must reproduce the above copyright notice, this list of conditions and the following disclaimer in the documentation and/or other materials moving the distribution.
- Neither the name of the Xiph.org Foundation nor the names of its contributors may be used to endorse or promote products derived from this software without specific prior written permission.

THIS SOFTWARE IS PROVIDED BY THE COPYRIGHT HOLDERS AND CONTRIBUTIORS "AS IS" AND ANY EXPRESS OR INFLUE WARRANTIES, INCLUDING, BUT NOT UNITED TO. THE INFLUE WARRANTIES OF AN EXPRINTED FOR PROVIDED THE SOFT AND THE

Lua 5.1 Copyright © 1994-2008 Lua.org, PUC-Rio.

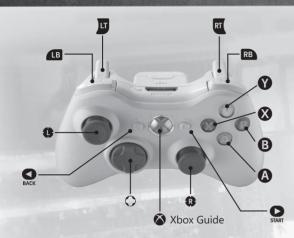
Permission is hereby granted, free of charge, to any person obtaining a copy of this software and associated documentation files (the "Software"), to deal in the Software without restriction, including without limitation the rights to use, copy, modify, merge, publish, distribute, sublicense, and/or sell copies of the Software, and to permit persons to whom the Software is furnished to do so, subject to the following conditions:

THE SOFTWARE IS PROVIDED "AS IS", WITHOUT WARRANTY OF ANY KIND, EXPRESS OR IMPUED, INCLUDING BUT NOT LIMITED TO THE WARRANTIES OF MERCHANTABILITY, FITNESS FOR A PARTICULAR PURPOSE AND NONINFRINGEMENT. IN NO EVENT SHALL THE AUTHORS OR COPYRIGHT HOLDERS BE LIABLE FOR ANY CLAIM, DAMAGES OR OTHER LIABILITY, WHETHER IN AN ACTION OF CONTRACT, TORT OR OTHERWISE, ARISING FROM, OUT OF OR IN CONNECTION WITH THE SOFTWARE OR THE USE OR OTHER DEALINGS IN THE SOFTWARE.





XBOX 360 CONTROLLER



XBOX LIVE

Xbox LIVE® brings more of the entertainment you love right to your living room. Raise the curtain on your own instant movie night with thousands of HD movies, TV shows, and videos downloaded in a snap from Xbox LIVE and Netflix. Find the perfect game for any player with a free trial of hundreds of titles from the largest library available. With downloadable Game Add-Ons like maps, songs, weapons and levels, you'll get more out of every game by putting more into it. And don't forget to connect and play with friends wherever they happen to be. With Xbox LIVE, your fun never ends.

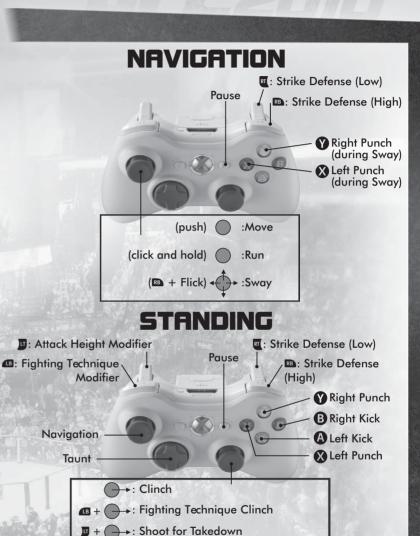
CONNECTING

Before you can use Xbox LIVE, connect your Xbox 360 console to a high-speed Internet connection and sign up to become an Xbox LIVE member. For more information about connecting, and to determine whether Xbox LIVE is available in your region, go to www.xbox.com/live/countries.

FAMILY SETTINGS

These easy and flexible tools enable parents and caregivers to decide which games young game players can access based on the content rating. Parents can restrict access to mature-rated content. Approve who and how your family interacts with others online with the Xbox LIVE service. And set time limits on how long they can play. For more information, go to www.xbox.com/familysettings.

GAME CONTROLS



): Fight For / Against Takedown): Grapple Block / Takedown Defense

: Counter Grapple

(Controls mirrored)


GAME CONTROLS [CONT.]

GRAPPLING*

Modifier Navigation Click to Separate (Advantaged positions only) Posture up in some ground positions









: Minor Transition to Right



: Major Transition to Left



: Major Transition to Right




: Fight For/Against Submission



Flick ← or → : Transition Reversal

Hold ← or → : Transition Block

*Face buttons and shoulder buttons are same as Standing



(rotate)

QUICK TIPS

HOW DO I		CONTROLS
Punch and Kick?		⊗: Left Punch ♥: Right Punch
	The second second	Use 1 to make punches attack the body.
	And the second	②: Left Kick ③: Right Kick
	The state of the s	Use 🗾 to make kicks attack the legs.
Sway?		While holding flick Up, Down, Left, or Right to Sway in that direction. You can throw punches while Swaying by pressing either or during the Sway.
Block?		Use to block high attacks. Use to block low attacks.
Use Special Moves?		Use Technique Strikes like a Superman Punch by holding and pressing a punch button (3 or 3). Special Strikes are based on your Fighter's Move Set .
		Use Technique Throws like Wrestling Throws by holding and performing a Minor Transition on the when you're in a clinch. Special Throws are based on your Fighter's Move Set .
		Use Technique Transitions like Rubber Guard by holding 4 while performing a Minor Transition on 3 .
		90 00 O
		Special Transitions are based on your Fighter's Move Set .

QUICK TIPS [CONT.]

Knock someone out?		Use Strong Strikes to your opponent's head to get a knockout. ** toward opponent + Punch/Kick (**)**(**)*(**)*(**)*(**)*(**)*(**)*(**)*(**)*(**)*(**)*(**)*(**)*(**)*(**)*(**)*(**)*(**)*(**)**(**)*
		Technique Strikes can also end fights. Use Technique Strikes by holding ஹ and pressing Punch/Kick (※/♡/△/③)
Take someone to the ground?	The state of the s	■ + ③ toward opponent to shoot for a takedown. Rotate ③ during your shoot to get the takedown. Rotate ⑤ during an opponent's shoot to fight the takedown.
Finish the fight on the ground?		Get on top in an Up Position (open guard up, half guard up, full posture, mount up) using Minor and Major Transitions with 3. Use \$\mathbf{c}\$ to Posture Up and reign down punches with \$\mathbf{Q}\$ and \$\mathbf{Q}\$. Throw Strong Strikes when you're on top in an Up Position or click \$\mathbf{c}\$ to start a submission to finish the fight.
Perform a Submission?		Click while you're on top in an Up Position to start a submission. Rotate to finish the submission and make the opponent tap out. Catch an opponent's punch while you're on bottom in open guard up or half guard up by clicking . Rotate to finish the submission and make the opponent tap out.
Switch Submissions?		Hold @ and click while completing a submission. After you switch your submission you might be closer to or further from ending the fight. Only some submissions can be switched to other submissions.

SOCIOCINESCO		
Get off a guy when I'm on the ground?		Click when you're on top of your opponent to stand up. Be careful though, your opponent can block you from Down Positions (open guard down, half guard down, mount down).
Get a guy off me when I'm on the ground?		Use a Major Transition to improve your defensive position or push your opponent off you.
Stand up when I'm by myself?		Click \$ to stand up when you're alone on the ground.
Switch my Stance?	AA	Click to switch your stance and put your other foot forward. Only certain fighters have the ability to switch Stances. You can create new fighters with the ability to switch Stances.
Where is my Health Bar?		UFC® Undisputed™ 2010 does not use Health Bars because a Knockout can happen at any time. You have an Energy/Stamina Bar. This bar shows your fighter's current ability (Energy) and overall ability (Stamina) to fight effectively. You can turn this bar on and off in the Options Menu or Pause Menu.
Why does my fighter move really slow sometimes?		Your fighter has become gassed from attacking too aggressively and/or taking too many hits. Try defending to give your fighter a chance to rest and regain some Energy .
Why did the screen turn gray?		The screen turns gray when a fighter is rocked. This is a chance for the aggressive fighter to finish the fight! If your fighter is rocked you need to guard against strikes to the head using Strike Defense High. If your fighter takes too much damage when he's rocked the Referee will step in and end the fight. Fighters on their backs can be rocked in any ground position so be careful when you're attempting your transitions, you don't want to get caught by a good punch!

MAIN MENU

Navigate the Main Menu options with �/O and press ② to confirm your selection. ③ takes you back to the menu above and all unsaved progress will be lost.

EXHIBITION MODE

Exhibition allows you to start quick one-on-one matches. Fight with your favorite fighters in any of the UFC® Arenas!

TITLE MODE

Follow your selected fighter as you make your way up from Fight Night Venues to the Pay-Per-View Arenas in your quest for the UFC® Championship!

TITLE DEFENSE MODE

Now that you've earned your Championship Title, it's time to defend it! Take on 12 contenders who all want your Title. See how long you can last as you earn points based on your performance in the Octagon™ (beat Title Mode to unlock Title Defense Mode).

TOURNAMENT MODE

Set up an old school UFC® Tournament where the last man standing is the Champion! You can participate in four, eight, or 16-man Championship Tournaments playing against human or AI controlled opponents!

ULTIMATE FIGHTS MODE

Ultimate Fights recreates the best fights, submissions, and knockouts in UFC® history. Follow your goals to ensure that the fight happens just like it did on Pay-Per-View or act as the spoiler and change history. Beat the challenges to unlock intros and fight footage!

CAREER MODE

Create your own fighter and set him off on his Mixed Martial Arts career. You'll start by fighting in the bush leagues and eventually work your way into the Octagon™. Train your fighter's Stats and Attributes, learn new moves, make Rivals or be respectful - all in your quest for the UFC® Championship. Once you've conquered your weight division choose another to go to, take the Title that you deserve, and go down in the UFC® Hall of Fame!

EVENT MODE

Create your own Pay-Per-View cards or download cards for upcoming events. Not only can you create the most stacked cards but you can make them the most exciting too!

XBOX LIVE EXHIBITION

Take on fighters from around the world in Ranked Exhibition Matches or just play for fun in the Player Exhibition Matches. Earn medals and cement your reputation on the Leaderboards as a Mixed Martial Artist.

XBOX LIVE FIGHT CAMPS

Create a camp and have your friends fight under your banner. You can have your Exhibition Matches count toward your camp's Leaderboard ranking or participate in Fight Camp Exhibition matchmaking. You can even train your Career Mode fighter in your Fight Camp to earn more CRED and unlock milestones for your camp!

CREATE A FIGHTER

Create a personalized fighter using our Create A Fighter (CAF) system. You can customize features, tattoos, clothing, movement and even a fighter's move set!

TUTORIAL


Here you can practice and hone your Mixed Martial Arts skills or take a refresher on the finer points of fighting in the Octagon.

GAME PROGRESS

Here is where you track all the tasks you've completed in various game modes and spend the points you've earned on unlockables!

NOTES 10

SO YOU WANNA BE A FIGHTERTHIS IS HOW



BEFORE YOU STEP INTO THE OCTAGON™ – GET THE BEST STRATEGY FOR DEFEATING EVERY UFC® WARRIOR

- LEARN THE STRENGTHS AND WEAKNESSES OF EVERY OPPONENT
- EXPERT FIGHTING TACTICS
- EXPANSIVE COVERAGE OF CAREER MODE TAKES YOU FROM HUMBLE BEGINNINGS AS A NOVICE FIGHTER TO THE TOP NAME IN MMA
- SECRETS AND UNLOCKABLES


AVAILABLE IN STORES NOW



THO UFC

Ultimate Fighting Championship®, Ultimate Fighting®, UFC®, The Ultimate Fighter®, Submission®, As Real As It Gets®, Zuffa®, The Octagon® and the eight-sided competition mat and cage design are registered trademarks, tradedness or service marks owned exclusively by Zuffa, LLC and affiliated entities in the United States and other jurisdictions. All other marks referenced herein may be the property of Zuffa, LLC or other respective owners. Any use of the preceding copyrighted program, trademarks, trade dress, or other intellectual property owned by Zuffa, LLC is strictly prohibited without the express written consent of Zuffa. All rights are hereby expressly reserved. Game and Software © 2010 THQ Inc. © 2010 Zuffa, LLC. All Rights Reserved. Developed by YUKE'S Co., Ltd. YUKE'S Co., Ltd. and its logo are trademarks and/or registered trademarks of YUKE'S Co., Ltd. THQ and the THQ logo are trademarks and/or trademarks, the defress, service marks, logos and copyrights are property of their respective owners.

THE BEST OF 2009 IN ONE ULTIMATE RELEASE!



INCLUDES 25 FULL FIGHTS & BONUS MATERIALS

